How to recognise dyslexia in adults

Some common signs:

Dys lets get positive about ebout

Dyslexia is an extremely varied condition and no two dyslexic people will have the same set of characteristics.

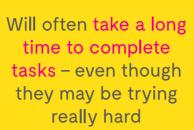
Many will have had a range of unhappy experiences during their school and work lives to date, but the good news is that there is support available.

Reluctant to read or write in public

If they do, they often miss out the small joining words




Often have excellent spatial, visual, 3-D skills





Often struggle with time management or organisation skills Often intuitive, very empathetic and able to sense other people's moods and energy



Prefer face-to-face meetings and phone calls rather than written text





Difficulty remembering verbal instructions, or directions

Reluctant to go on training

May use an excuse such as "I don't have my glasses



short-term memory may be limited

Excellent long-term memory but

Often have difficulties:

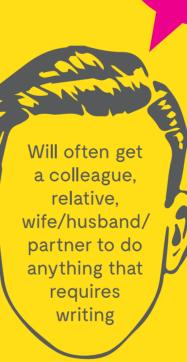


S-P-E-L-I-N-G



May confuse left and right hand sides but many are ambidextrous courses and participate in meetings

Often impatient with formal meetings and can regularly jump straight to an answer of a complex problem





What next?

No one dyslexic person will exhibit all of the features above. If one shows 6 – 7 of these characteristics, it is a sign that further investigation should be considered.

Getting a screening or diagnosis to confirm dyslexia

- · Contact your learning support department to see if they can administer the Lucid LADS Plus screening tool.
- · Visit <u>qsdyslexiatest.com</u> for an online screening tool called Quickscreen.
- Investigate as to whether your organisation has purchased and is able to administer the personalized <u>Pearson</u> <u>DAST screening tool</u>.
- Both individuals or organisations can contact their local <u>SPELD NZ</u> branch. SPELD specializes in helping people with dyslexia and those around them.
- \cdot Some educational psychologists can administer a full assessment tool at a cost of approx. \$700.
- Professional development for supporting learners with dyslexia
- We have workshops available nationwide for those who need development to better support learners with dyslexia. Visit <u>ako.ac.nz/professional-learning</u> for all upcoming courses.

Research

- This resource was developed as part of project called <u>'Evaluating the effectiveness of support interventions</u> <u>for dyslexic learners in multiple learning environments'</u>. To read to full research report, visit
- For a wide range of research, resources and workshops on this topic visit **ako.ac.nz**

